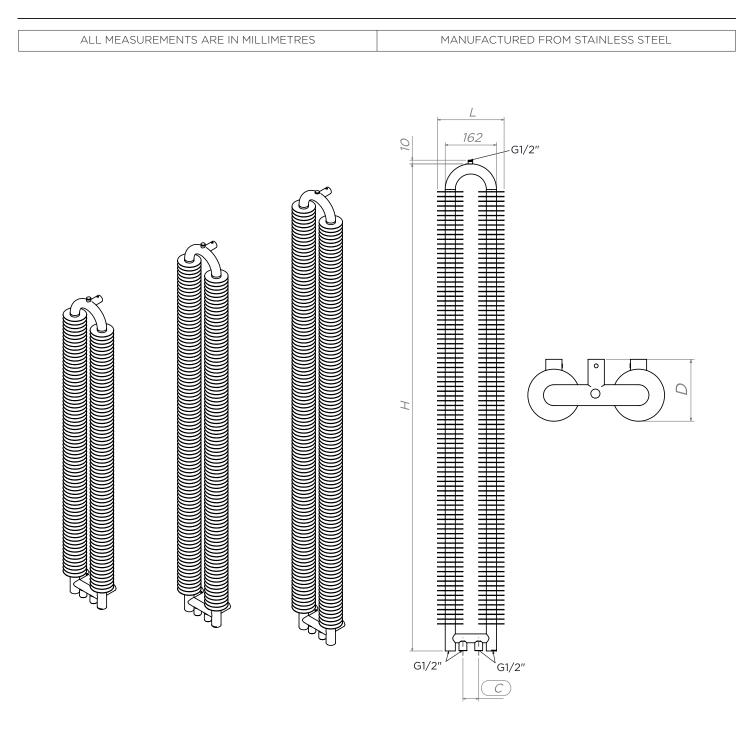
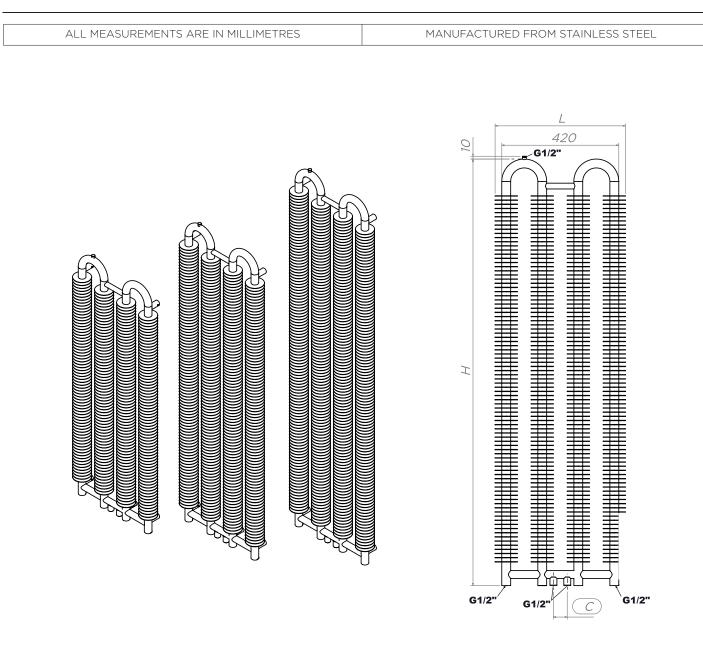
AEC

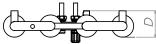


	Height	Length	Depth	Pipe Centres	Water Content	Net Weight	Gross Weight	Box Sizes	Surface Area	Watt	Kcal/h	Btu
PRODUCT CODE	Н	L	D	С	-	-	-	-	-	-	-	-
	mm	mm	mm	mm	Lt	Kg	Kg	mm	mm	mm	mm	mm
ARMADA 1221	1200	210	95	50	1,7	7,6	11,6	1250x260x150	1525	662	570	2,262
ARMADA 1521	1500	210	95	50	2,1	9,5	14,5	1550x260x150	1940	842	724	2,876
ARMADA 1821	1800	210	95	50	2,5	11,5	17,5	1850x260x150	2350	1022	879	3,490

Technical specifications are subject to change without prior notice.

AEL



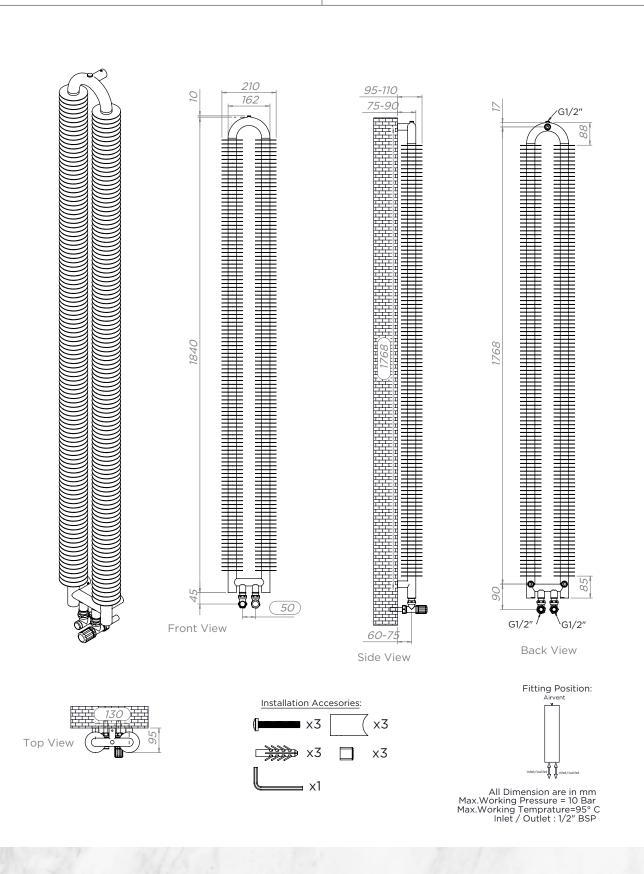


Γ	PRODUCT CODE	Height	Length	Depth	Pipe Centres	Water Content	Net Weight	Gross Weight	Box Sizes	Surface Area	Watt	Kcal/h	Btu
		н	L	D	C	-	-	-	-	-	-	-	-
		mm	mm	mm	mm	Lt	Kg	Kg	mm	mm	mm	mm	mm
Γ	ARMADA 1247	1200	470	95	50	3,5	15,4	21,4	1250x520x150	3050	1325	1139	4,525
ſ	ARMADA 1547	1500	470	95	50	4,4	19,3	26,3	1550x520x150	3880	1685	1449	5,753
	ARMADA 1847	1800	470	95	50	5,2	23	31	1850x520x150	4700	2044	1758	6,981

Technical specifications are subject to change without prior notice.

ALL MEASUREMENTS ARE IN MILLIMETRES

EL



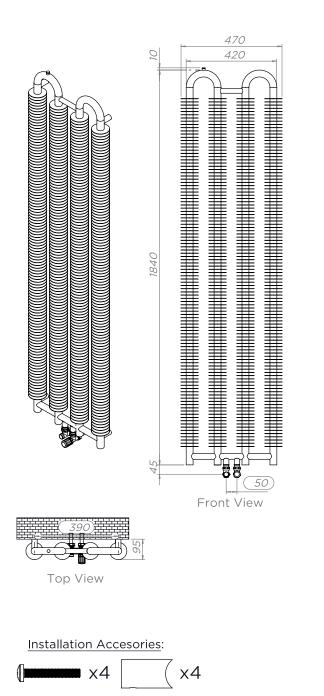
Technical specifications are subject to change without prior notice.

MANUFACTURED FROM STAINLESS STEEL

ALL MEASUREMENTS ARE IN MILLIMETRES

MANUFACTURED FROM STAINLESS STEEL


133

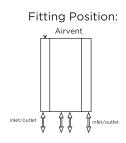


x4

∍ x1

x4





All Dimension are in mm Max.Working Pressure = 10 Bar Max.Working Temprature=95° C Inlet / Outlet : 1/2″ BSP

Technical specifications are subject to change without prior notice.