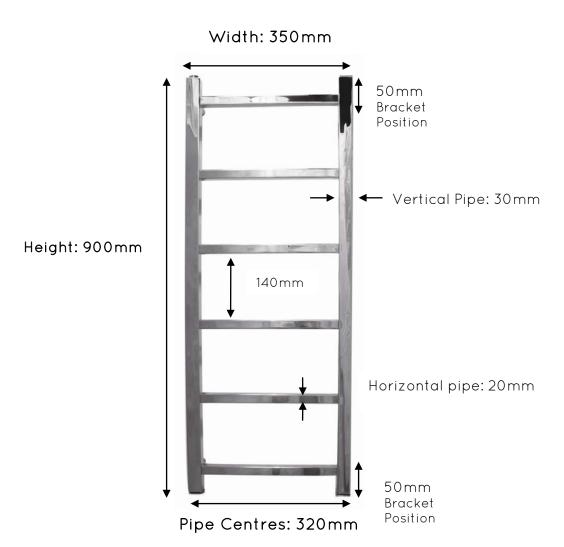
100% STAINLESS STEEL

– EST 1997 —

HEATED TOWEL RAILS

Brunswick 900mm x 350mm



Overall Projection: 70mm - 95mm

Pipe Centres from the Wall: 56mm - 82mm

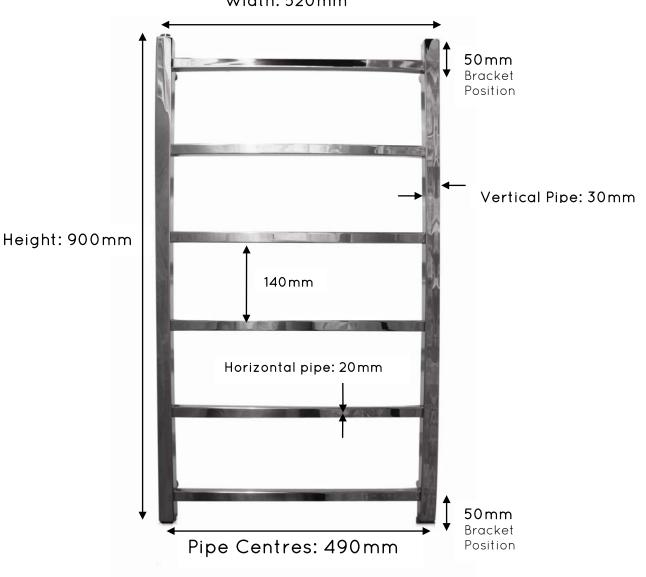
100% STAINLESS STEEL

– EST 1997 —

HEATED TOWEL RAILS

Brunswick 900mm x 520mm

Width: 520mm



Overall Projection: 70mm - 95mm

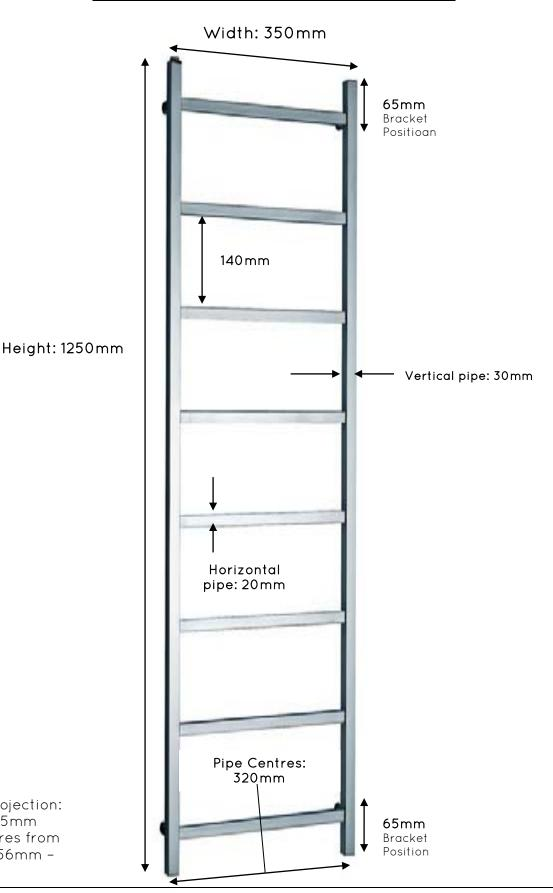
Pipe Centres from the Wall: 56mm - 82mm

JIS EUROPE 100% STAINLESS STEEL

- EST 1997-

HEATED TOWEL RAILS

Brunswick 1250mm x 350mm



Overall Projection: 70mm - 95mm Pipe Centres from the Wall: 56mm -82mm

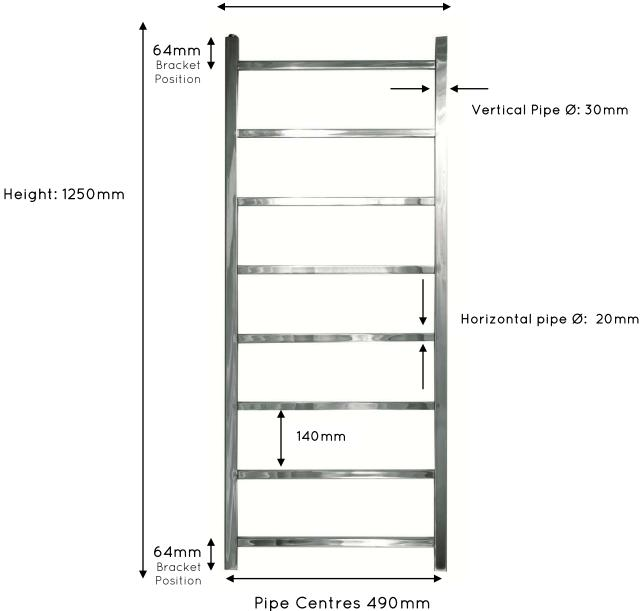
100% STAINLESS STEEL

– EST 1997 —

HEATED TOWEL RAILS

Brunswick 1250mm x 520mm

Width: 520mm



Overall Projection: 70mm - 95mm

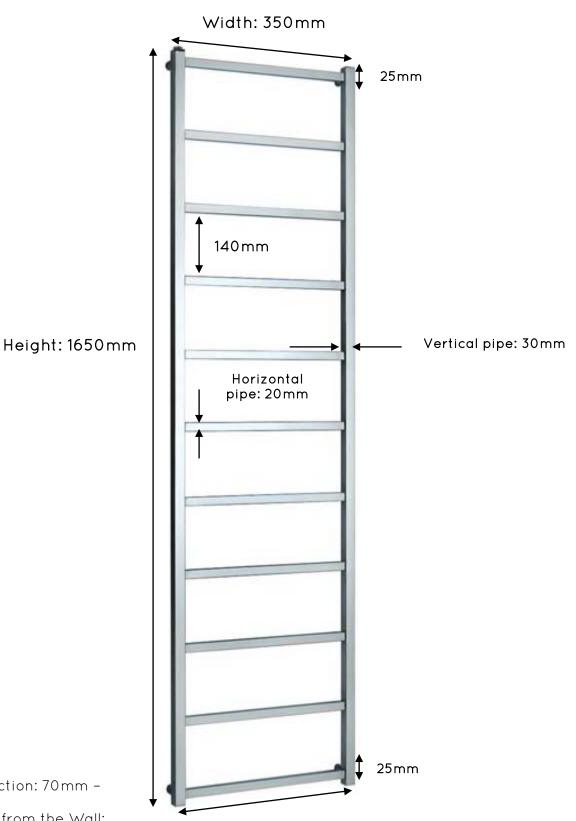
Pipe Centres from the Wall: 56mm - 82mm

100% STAINLESS STEEL

−EST 1997 —

HEATED TOWEL RAILS

Brunswick 1650mm x 350mm



Overall Projection: 70mm -95mm

Pipe Centres from the Wall:

56mm - 82mm

Pipe Centres: 320mm



100% STAINLESS STEEL

- EST 1997-

HEATED TOWEL RAILS

Brunswick 1650mm x 520mm

